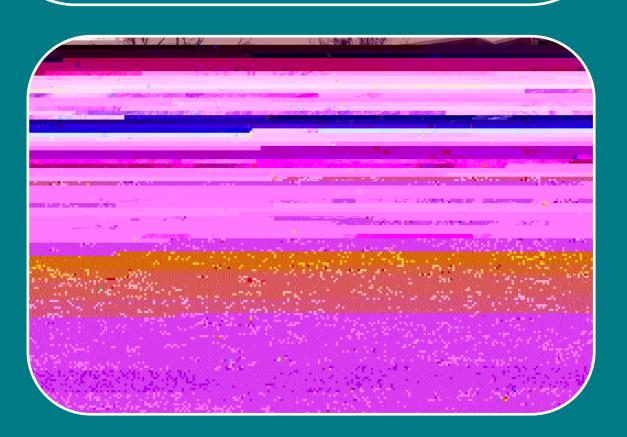
Perry Barr Constituency Economic & Employment Profile

March 2015

Economic Research & Policy Economy Directorate

Birmingham City Council



Contents

Introduction Perry Barr Key Facts 2 3

Introduction

21% Qualified To NVQ4+ **†††††††† †††††††† ††††††** Population 107K

69K Aged 16-64



29K Jobs Located in Constituency



71% Economically Active

57% in Employment Key Facts



2,400 Active Businesses

Unemployment 7.3% & Falling

1.

1.2.1. Private Sector Employment




2.1. Introduction:

2.2. Development and Regeneration

The Aston Advanced Manufacturing Hub


The Food Hub

Perry Barr Masterplan



3. People

Summary



3.2.1. NVQ Qualifications

